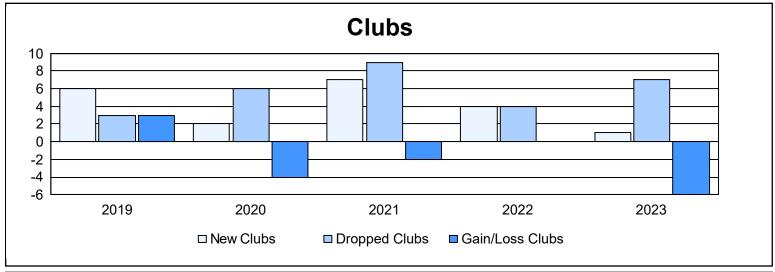
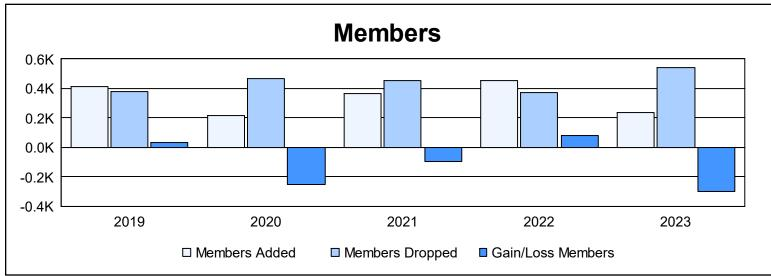
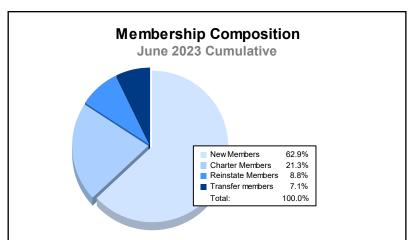
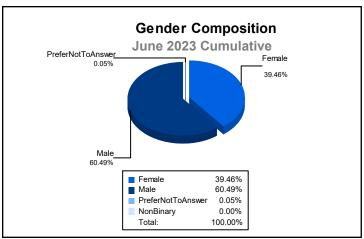
District B 3 As of June 2023 Cumulative

Year	New Clubs	Dropped Clubs	Gain/ Loss Clubs	New Members	Charter Members	Reinstate Members	Transfer Members	Total Member Added	Total Members Dropped	Gain/ Loss Members
2018-2019	6	3	3	244	146	17	4	411	377	34
2019-2020	2	6	-4	149	57	6	2	214	466	-252
2020-2021	7	9	-2	157	161	40	5	363	456	-93
2021-2022	4	4	0	276	144	28	4	452	374	78
2022-2023	1	7	-6	151	51	21	17	240	541	-301
Average	4	6	-2	195	112	22	6	336	443	-107









MBR0065 Page 2 of 2 5/10/2024 0:26:59PM